

# GOLD NOTE The Renaissance of Technology.

Thank you for your purchase of the **Vasari Gold** stereo cartridge.

Read these Operating Instructions carefully before using your **Vasari Gold** and keep it for future reference.

# **Before Using**

- **1.** The Stylus is very delicate. Applying excessive force to the stylus, such as pressing with a finger can break it. Handle the cartridge with the utmost care.
- **2.** A powerful magnet is used in the cartridge. Note that carelessly bringing a steel screwdriver or other such item near the cartridge will result in it being attracted by the magnet and may result in damage to the stylus, so care must be taken.

# **Package Content**

- Cartridge body
- Stainless Steel no-magnetic two sets of head-shell fixing 2,5mm screws
- Owner's Manual

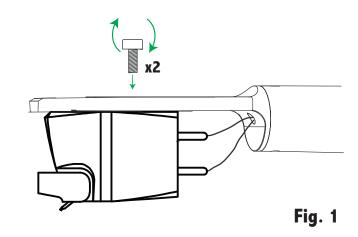
## **Method of Use**

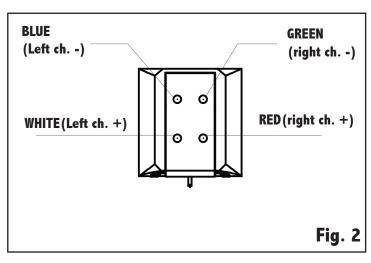
- 1. Mounting the cartridge on the tone arm Head-Shell using the supplied Allen Wrench and one set of the 2,5mm screws. Adjust it to the stylus position specified for the turntable system you are using mounting it properly without tilting or turning it. (See Figure 1.)
- The output terminals are colours coded for identification

as illustrated in Figure 2. Match the colors of the tone arm head-shell leads to the terminals and connect each other properly.

#### **NOTE:**

When connecting the cartridge, be sure to use the tipped leads and press them onto the terminals. Applying heat to the output terminals of the cartridge, such as in direct soldering, will cause internal damage to the cartridge, such as wire breakage.





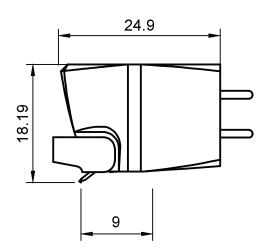
With an innovative and beautiful shape, computer designed and then finely machined to achieve top audio performance, **Vasari** combines style and technology

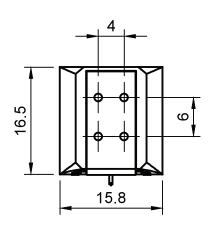
Its high dampening body firmly block the cartridge; its ultra-rigid cantilever in aluminium features a custom elliptical diamond tip, exclusively developed for **Gold Note** 

To let you enjoy even the finest sound details, the cantilever is securely and directly installed into the metal body to enhance structural rigidity for top trackability, so that you can experience the greatest and largest bandwidth response

Vasari completes our range of cartridges with the best designed MM model ever made

Please Note: to preserve the uniqueness all Vasari Gold cartridges have the serial number indelibly printed.





## **SPECIFICATIONS**

Typology: MM Phono Cartridge

Output level: 4.0mV

Frequency response: 15-25000Hz

Impedance:  $1000\Omega$ Suggested load:  $47K\Omega$ Inductance: 500mH

Compliance: 10×10-6cm/dyne Channel separation: > 22dB Channel balance: < 2dB

Suggested tracking weight: 2.0g

Cantilever: Aluminum Diamond: Elliptical

Diamond size: 7.5\*15.5µm

Coil Wire: Copper Magnet: Alnico

Mounting hole diamond distance: 9mm

# **Physical**

Total weight: 9.5g

# **Body**

solid block machined Duraluminium

#### Color

black body - gold logo - gold name



Via della Gora, 6 Montespertoli (Florence) Italy 50025 Tel. + 39 0571 675005 Fax. + 39 0571 675013 www.goldnote.it